

- COTTON
- COCUDAKL
- KAPAS

Kedia Stock & Commodities Research Pvt. Ltd.





Cotton Complex

Commodity	Expiry	Open	High	Low	Close	% Change
COTTONCANDY	31-Jul-24	58910.00	59650.00	58730.00	58960.00	0.12
COCUDAKL	19-Jul-24	2,891.00	2,895.00	2,855.00	2,861.00	-0.59
COCUDAKL	20-Aug-24	2,982.00	2,990.00	2,952.00	2,957.00	-0.64
		\ <u></u>				
KAPAS	30-Apr-25	1,631.00	1,631.00	1,613.00	1,615.50	-0.71

International Rates

Commodity	Price	Open	High	Low	% Chg
US COTTON	74.99	75.24	75.25	74.93	-0.43
ZCE COTTON	14330.00	14375.00	14380.00	14255.00	0.14
ZCE COTTON YARN	20050.00	20185.00	20185.00	19775.00	-3.86
USDINR	83.52	83.70	83.51	83.66	0.18

Cotton prices, represented by Cottoncandy, edged up by 0.12% to settle at 58,960 amidst a delay in shipments from major producers like the US and Brazil, stimulating demand for Indian cotton from mills in neighboring countries. The firm trend in cottonseed prices further supported natural fiber prices, despite ongoing sowing activities for the kharif 2024 season in states like Karnataka, Telangana, and Andhra Pradesh, benefiting from early monsoon rains. In India, shifts in agricultural dynamics are anticipated: Telangana may see increased cotton acreage as some chili farmers pivot to cotton due to weak prices in the spice crop. Conversely, North India faces challenges with a potential 25% decrease in cotton acreage due to pest issues and rising labor costs, impacting early plantings. Internationally, the US cotton projections for 2024/25 indicate higher beginning and ending stocks, despite unchanged production, domestic use, and exports. The forecasted farm price decreased to 70 cents per pound, influenced by declines in new-crop cotton futures. Global cotton balance sheets for 2024/25 show increased beginning stocks, production, and consumption, with higher world ending stocks projected at 83.5 million bales, reflecting adjustments in trade dynamics and regional consumption trends. In the spot market at Rajkot, a significant trading hub, cotton prices closed higher at 27,368.65 Rupees, marking a 0.42% increase, highlighting local market dynamics and price trends. Technically, Cottoncandy observed fresh buying interest with a 1.94% rise in open interest to 368 contracts, alongside a price increase of 70 rupees. Current support levels for Cottoncandy are identified at 58,570, with a potential downside test towards 58,190. Resistance is anticipated at 59,490, and a breakout above this level could push prices towards 60,030.


Disclaimer: http://bit.ly/2ziDavw

sory

/kediaadvisory









Spot Rates

Commodity	Location	Price	% Chg
29 mm Cotton	राजकोट	27,368.65	0.42
29 mm Cotton	कादी	27,010.70	-0.88

Open Interest Snapshot

Commodity	Expiry	% Change	% Oi Change	Oi Status
COTTONCANDY	31-Jul-24	0.12	1.94	Fresh Buying

Technical Chart



SELL COTTONCANDY JUL @ 59000 SL 59300 TGT 58600-58300. MCX


Trading Levels

Commodity	Expiry	Close	R2	R1	PP	\$1	\$2
COTTONCANDY	31-Jul-24	58960.00	60030.00	59490.00	59110.00	58570.00	58190.00

Disclaimer: http://bit.ly/2ziDavw

kediaadvisory.com









27 Jun 2024



Spot Rates

Commodity	Location	Price	% Chg
Cotton Seed Oilcake	आकोला	2,926.60	0.04
Cotton Seed Oilcake	कादी	2,991.55	0.31

Open Interest Snapshot

Commodity	Expiry	% Change	% Oi Change	Oi Status
COCUDAKL	19-Jul-24	-0.59	-2.88	Long Liquidation
COCUDAKL	20-Aug-24	-0.64	10.51	Fresh Selling

Technical Chart



SELL COCUDAKL JUL @ 2880 SL 2930 TGT 2820-2780. NCDEX

Trading Levels

Commodity	Expiry	Close	R2	R1	PP	\$1	\$2
COCUDAKL	19-Jul-24	2,861.00	2910.00	2870.00	2870.00	2845.00	2830.00
COCUDAKL	20-Aug-24	2,957.00	3004.00	2966.00	2966.00	2942.00	2928.00

Disclaimer: http://bit.ly/2ziDavw













Spot Rates

Commodity	Location	Price	% Chg
Kapas	राजकोट	1,495.80	0.98
Kapas	कादी	1,464.55	0.11

Open Interest Snapshot

Commodity	Expiry	% Change	% Oi Change	Oi Status
KAPAS	30-Apr-25	-0.71	-4.62	Fresh Selling

Technical Chart



SELL KAPAS APR @ 1625 SL 1640 TGT 1605-1590. NCDEX

Trading Levels

Commodity	Expiry	Close	R2	R1	PP	S 1	\$2
KAPAS	30-Apr-25	1,615.50	1638.00	1627.00	1620.00	1609.00	1602.00

Disclaimer: http://bit.ly/2ziDavw

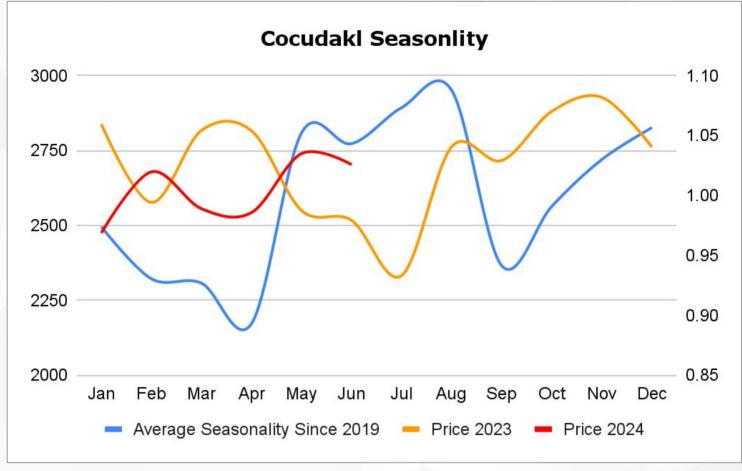


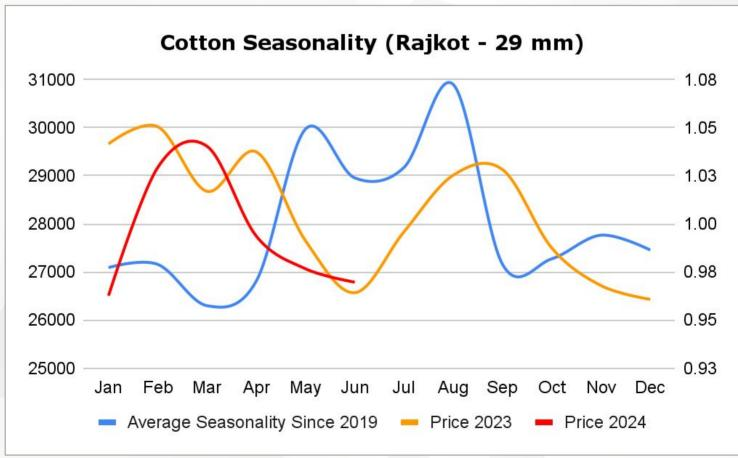













Disclaimer: http://bit.ly/2ziDavw











This Report is prepared and distributed by Kedia Stocks & Commodities Research Pvt Ltd. Our SEBI REGISTRATION NUMBER - INH000006156. for information purposes only. The recommendations, if any, made herein are expressions of views and/or opinions and should not be deemed or construed to be neither advice for the purpose of purchase or sale through KSCRPL nor any solicitation or offering of any investment /trading opportunity. These information/opinions/ views are not meant to serve as a professional investment guide for the readers. No action is solicited based upon the information provided herein. Recipients of this Report should rely on information/data arising out of their own investigations. Readers are advised to seek independent professional advice and arrive at an informed trading/investment decision before executing any trades or making any investments. This Report has been prepared on the basis of publicly available information, internally developed data and other sources believed by KSCRPL to be reliable. KSCRPL or its directors, employees, affiliates or representatives do not assume any responsibility for or warrant the accuracy, completeness, adequacy and reliability of such information/opinions/ views. While due care has been taken to ensure that the disclosures and opinions given are fair and reasonable, none of the directors, employees, affiliates or representatives of KSCRPL shall be liable for any direct, indirect, special, incidental, consequential, punitive or exemplary damages, including lost profits arising in any way whatsoever from the information/opinions/views contained in this Report. The possession, circulation and/or distribution of this Report may be restricted or regulated in certain jurisdictions by appropriate laws. No action has been or will be taken by KSCRPL in any jurisdiction (other than India), where any action for such purpose (s) is required. Accordingly, this Report shall not be possessed, circulated and/ or distributed in any such country or jurisdiction unless such action is in compliance with all applicable laws and regulations of such country or jurisdiction. KSCRPL requires such a recipient to inform himself about and to observe any restrictions at his own expense, without any liability to KSCRPL. Any dispute arising out of this Report shall be subject to the exclusive jurisdiction of the Courts in India.



KEDIA STOCKS & COMMODITIES RESEARCH PVT LTD

Mumbai, India

SEBI REGISTRATION NUMBER - INHO00006156

For more details, please contact: +91 93234 06035 / 96195 51022

Email: info@kediaadvisory.com

Regd.Off.: 1, 2, 3 & 4, 1st Floor, Tulip Bldg, Flower Valley Complex, Khadakpada Circle, Kalyan-(W), Mumbai-421301